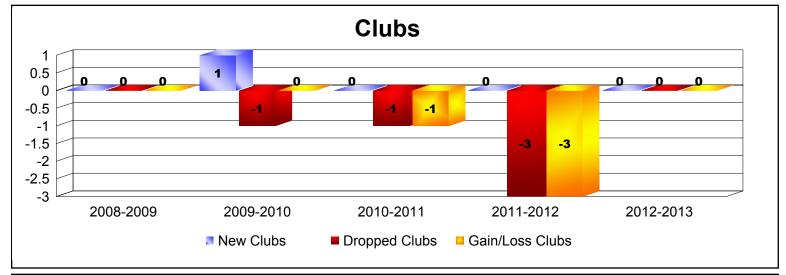
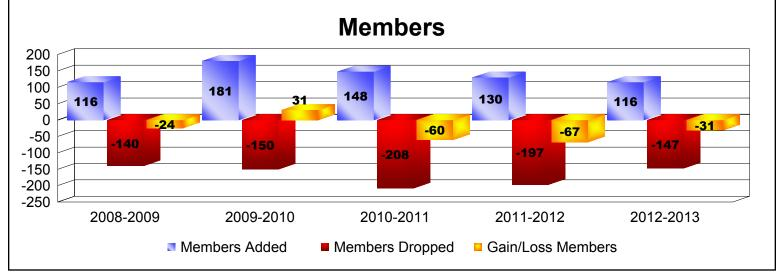
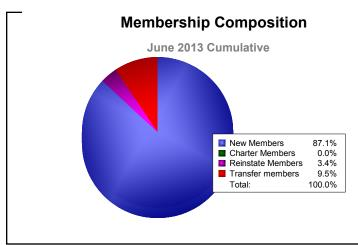
District A 4 ONTARIO

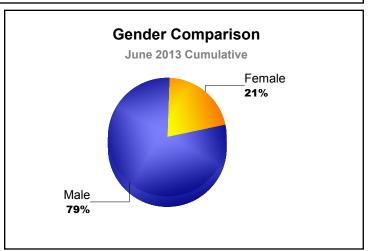
As of June 2013 Cumulative

Year	New Clubs	Dropped Clubs	Gain/ Loss Clubs	New Members	Charter Members	Reinstate Members	Transfer Members	Total Member Added	Total Members Dropped	Gain/ Loss Members
2008-2009	0	0	0	103	0	1	12	116	-140	-24
2009-2010	1	-1	0	123	41	9	8	181	-150	31
2010-2011	0	-1	-1	134	0	11	3	148	-208	-60
2011-2012	0	-3	-3	114	0	8	8	130	-197	-67
2012-2013	0	0	0	101	0	4	11	116	-147	-31
Average	0	-1	-1	115	8	7	8	138	-168	-30









MBR0065 Page 1 of 2 9/12/2013 11:21:30AM

District A 4 QUEBEC As of June 2013 Cumulative

Year	New Clubs	Dropped Clubs	Gain/ Loss Clubs	New Members	Charter Members	Reinstate Members	Transfer Members	Total Member Added	Total Members Dropped	Gain/ Loss Members
2008-2009	0	0	0	16	0	2	0	18	-44	-26
2009-2010	0	0	0	27	0	2	0	29	-17	12
2010-2011	0	0	0	16	0	2	0	18	-29	-11
2011-2012	0	0	0	6	0	0	0	6	-18	-12
2012-2013	0	0	0	13	0	0	4	17	-26	-9
Average	0	0	0	16	0	1	1	18	-27	-9

